Service Improvement Plans

Education and Lifelong Learning 2014-15



Contents

- Directorate Priorities
- Improvement Action Plans Update
- Directorate Risks
- Scorecards



Directorate Priorities

Priorities 2014-15

- Raise standards of attainment for all learners
- Develop a multi-agency approach to address the impact of poverty on pupils and their communities, to enhance regeneration
- Reduce the gap in attainment between pupils in advantaged and disadvantaged communities.
- Transform educational opportunities for learners by providing improved learning environments

Aligned to Corporate Aspirations and Caerphilly Delivers



Appendix A

Learning, Education and Inclusion

- 1. Improve standards of attainment, particularly at key stage 2 in literacy and key stage 4 at the Level 2+ threshold
- 2. Review the Behaviour Strategy and implement recommendations
- 3. Review all data systems held within the Directorate and streamline as appropriate
- 4. Complete the ALN Review and implement recommendations
- 5. Review provision and outcomes for EOTAS pupils



Appendix A

Planning and Strategy

- 1. Identify, support and monitor young people and adults disengaged, or at risk of disengagement from learning.
- 2. To review and update the Directorate MTFP planning process to deliver the savings required on behalf of the Council.
- 3. Ensure service provision meets the formal, informal and non-formal learning needs of young people and adults.
- 4. Create opportunities to strengthen employability skills
- 5. Develop an effective and accessible Youth Service that supports the personal and social development of young people
- 6. To improve the recording of FSM pupil's entitlement in CCBC.
- 7. Implement tracking and transition arrangements between services, for the benefit of all learners
- 8. Review of Public Library Service and future delivery options
- 9. Implement new Management Arrangements for Library Service
- 10. Review of Community Centre Service and future delivery options
- 11. Take urgent action to reduce surplus capacity in schools generally and secondary schools in particular.
- 12. Ensures facilities for formal, informal and non-formal learning are fit for purpose

Appendix A

Key Area of Improvement

- Education statistics at Key Stage 2 and Key Stage 3 continue to improvements
- Provisional Key Stage 4 data shows improvements at Level 1, Level 2 and Level 2+
- Youth Workers has been introduced and 112 young poeple have engaged in the project so far
- 344 learners achieved basic skills qualifications during 2013-14, over target by 39.
- Library Services have achieved 8 out of 9 National Library Standards
- Special Scrutiny reports have been a number of service areas with regards to MTFP



Appendix A

Areas for Development

- Work is continuing on the 21st Century Schools programme and School Places
- Exclusions in Secondary have increased, and the time taken to provide full time provision has increased, which reflects the difficulties in identifying a mainstream placement that can offer the appropriate range of options to year 11 pupils.
- A number of young people have started National Accreditations with the Youth Service but these will only be included once they have achieved the accreditation award.



Directorate Risks

Appendix B

- All risks have been reviewed by the Senior Management Team and amended accordingly
- A Directorate Risk Register is also in place which is reviewed quarterly



Scorecards

Appendix C

Learning, Education and Inclusion

- indictors are GREEN, showing signs of improvement, and exceeding the set target
- 6 indicators are AMBER, showing signs of improvement, but not achieving the set target
- 4 indictors are showing RED, which indicates that the target set has not been achieved.
- 6 indicators are still awaiting data in order to populate the information.



Scorecards

Appendix C

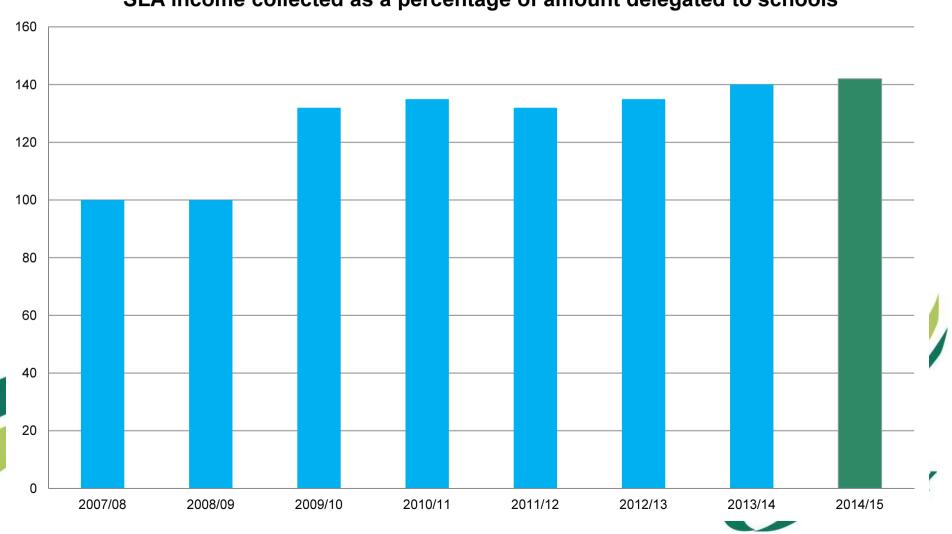
Planning and Strategy

- indictors are GREEN, showing signs of improvement, and exceeding the set target
- indicators are AMBER, showing signs of improvement, but not achieving the set target
- o indictors are showing RED, which indicates that the target set has not been achieved.
- indicators are still awaiting annual data in order to populate the information.



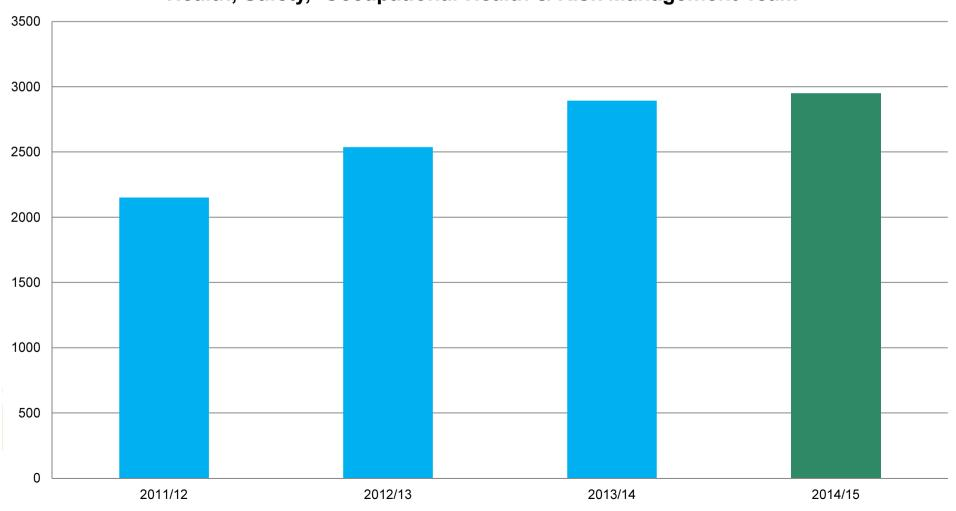
Schools Finance

SLA income collected as a percentage of amount delegated to schools



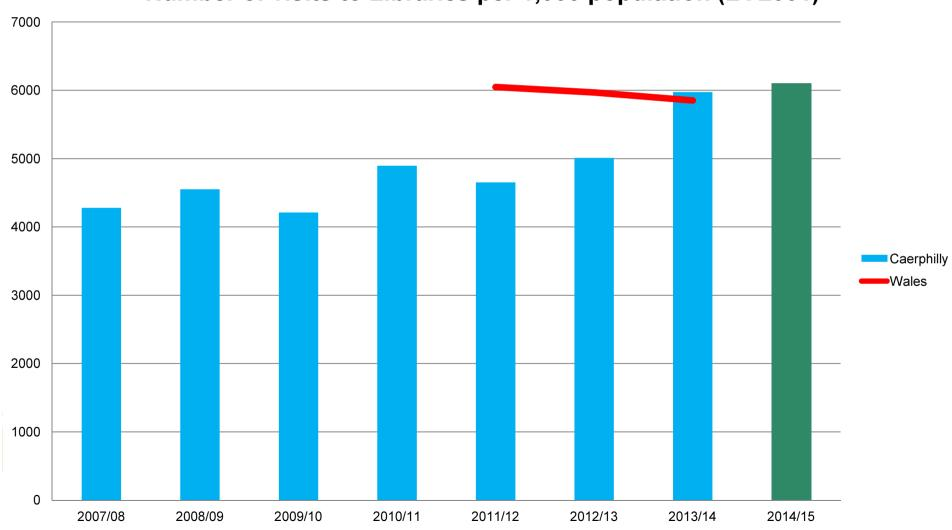
Health and Safety

Number of people receiving training for the Health, Safety, Occupational Health & Risk Management Team



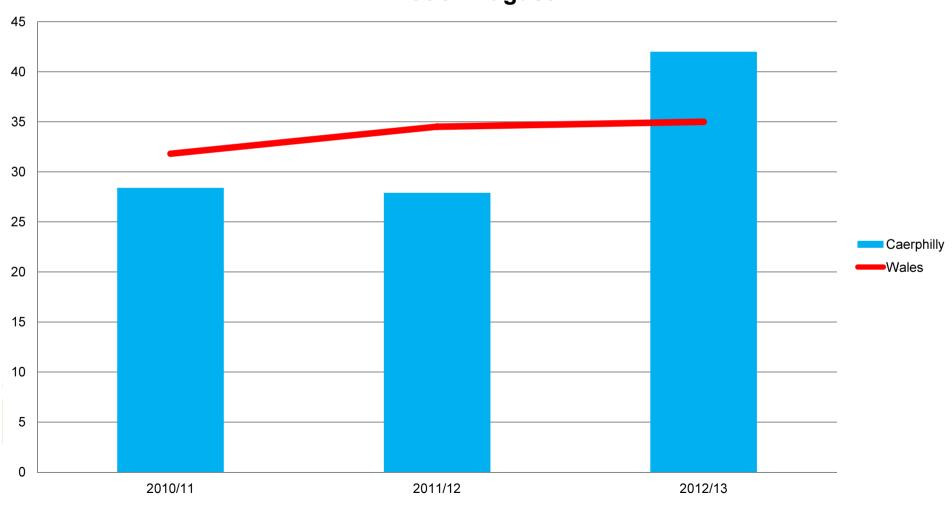
Libraries

Number of visits to Libraries per 1,000 population (LCL001)



Youth Service

Registered young people as percentage of population age 11 - 19 at 31 August



Improvement Objective

Appendix D

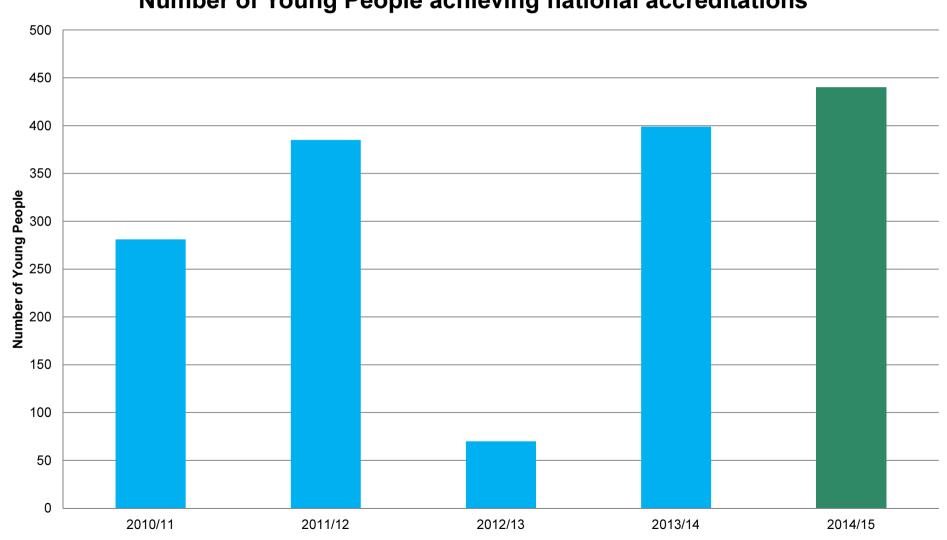
"Develop an effective and accessible Youth Service that supports the personal and social development of young people"

- Consult, publish and implement the Youth Service Strategy.
- Increase the numbers of young people engaged by the Youth Service
- Work closely with schools, to provide youth work in schools
- Increase the numbers of young people securing non formal learning qualifications.
- Improve equality of access to Youth Service provision
- Refine methods of data collection to better evidence Youth Service outcomes.



National Accreditation

Number of Young People achieving national accreditations



National Accreditation (%)

Number of individual young people with nationally recognised accreditations gained within the Youth Service as a percentage of all young people registered: Age 11 - 25 at 31 August

